

Key Takeaways

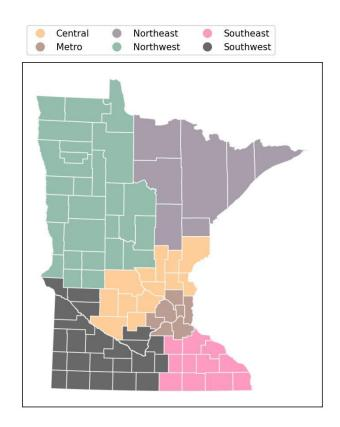
The data sources are in agreement that there is currently a shortage of dental professionals in Minnesota. HRSA projections show an adequate number of General Dentists in the state by 2025, with concern that the number of Hygienists will not meet the demand after 2027. By region, the number of dentists has been increasing since 2010 throughout Minnesota, with regions reporting 5.5 - 10 Dentists per 10,000 population.

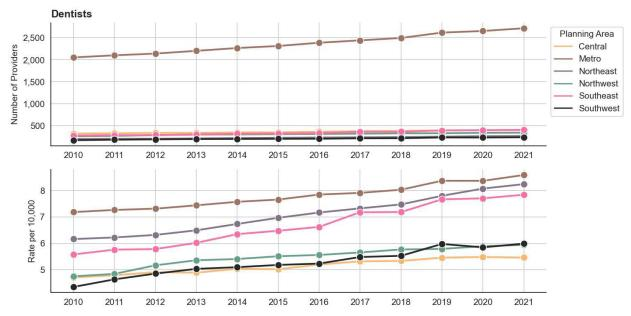
The shortage of dental professionals is not a large number, but the disparity is not consistent throughout the state. Rural areas, as well as Hennepin and Ramsey Counties show the highest unmet demand. The HPSA maps show that often a single dental professional in a rural area can provide the needed resources for the area.

Dental Workforce Past Trends

Data Sources:

- Department of Health and Human Services, Health Resources and Services Administration, Area Health Resources Files, 2021-2022 County Level Data. Accessed August 2023. Available at https://data.hrsa.gov/topics/health-workforce/ahrf
- Minnesota Employment and Economic Development. Area Definitions. Accessed October 2023.
 Available at https://mn.gov/deed/data/lmi-help/area-maps/





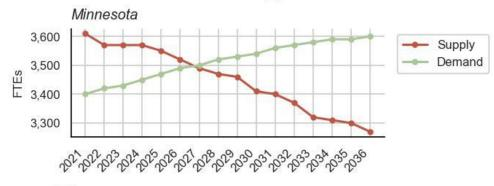
Dental Workforce Projections

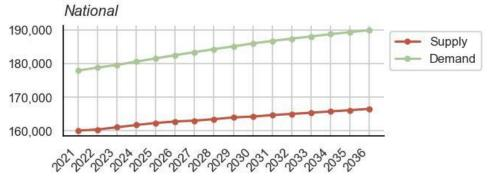
Data Source: Department of Health and Human Services, Health Resources and Services Administration, The National Center for Health Workforce Analysis (NCHWA). Health Workforce Projections. Accessed November 2023. Available at https://bhw.hrsa.gov/data-research/projecting-health-workforce-supply-demand





Oral Health - Dental Hygienists





Dental Health Professional Shortage Areas

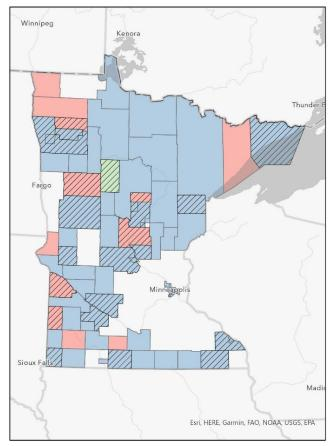
Data Source: Department of Health and Human Services, Health Resources and Services Administration, The National Center for Health Workforce Analysis (NCHWA). Health Workforce Projections. Accessed November 2023. Available at https://bhw.hrsa.gov/data-research/projecting-health-workforce-supply-demand

Background: Health Professional Shortage Area (HPSA) designations are submitted by the State Primary Care Offices (Office of Rural Health and Primary Care in Minnesota). If they meet eligibility criteria, HRSA calculates HPSA Score and approves designations. In addition to the population-to-provider ratio, HPSA Score incorporates factors such as percentage of the population below poverty level, water fluoridation status, and travel time to nearest source of care outside the HPSA designation area.

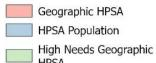
Definitions:

- 1. Geographic HPSA A shortage of providers for an entire group of people within a defined geographic area
- 2. Population HPSA A shortage of providers for a specific group of people within a defined geographic area.
- 3. High Needs Geographic HPSA A geographic area designated by the HRSA as having a shortage of dental care professionals.
- 4. Shortage refers to the number of dentists (in FTEs) needed in the HPSA so that it will achieve the population-to-provider target ratio, which must be at least 5,000 to 1 (4,000 to 1 in high-need communities).

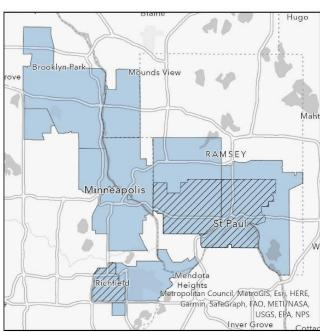
Health Professional Shortage Areas (HPSA) - Dental Health



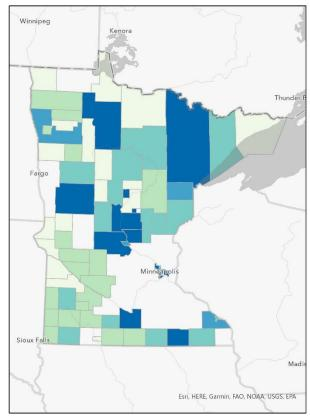
HPSA Type

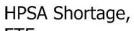



HPSA Proposed For Withdrawal

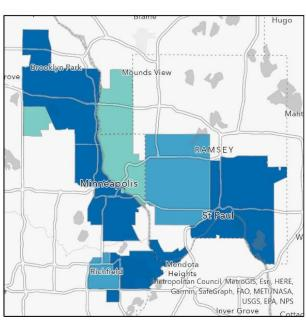


Health Professional Shortage Areas (HPSA) - Dental Health

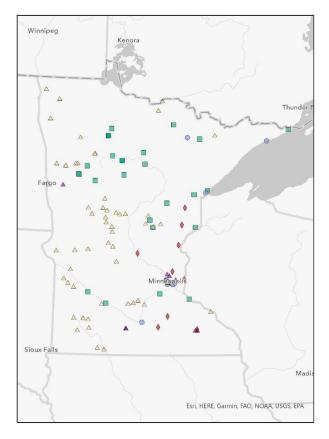


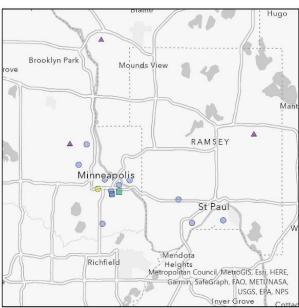






Health Professional Shortage Areas (HPSA) - Dental Health





Facility HPSAs

- ♦ Correctional Facility (9)
- Federally Qualified Health Center (16)
 - Federally Qualified
- Health Center Look A Like (1)
 - Indian Health Service,
- Tribal Health, and Urban Indian Health Organizations (33)
- Other Facility (10)
- A Rural Health Clinic (52)



University of Minnesota

Driven to Discover®

The University of Minnesota is an equal opportunity educator and employer.